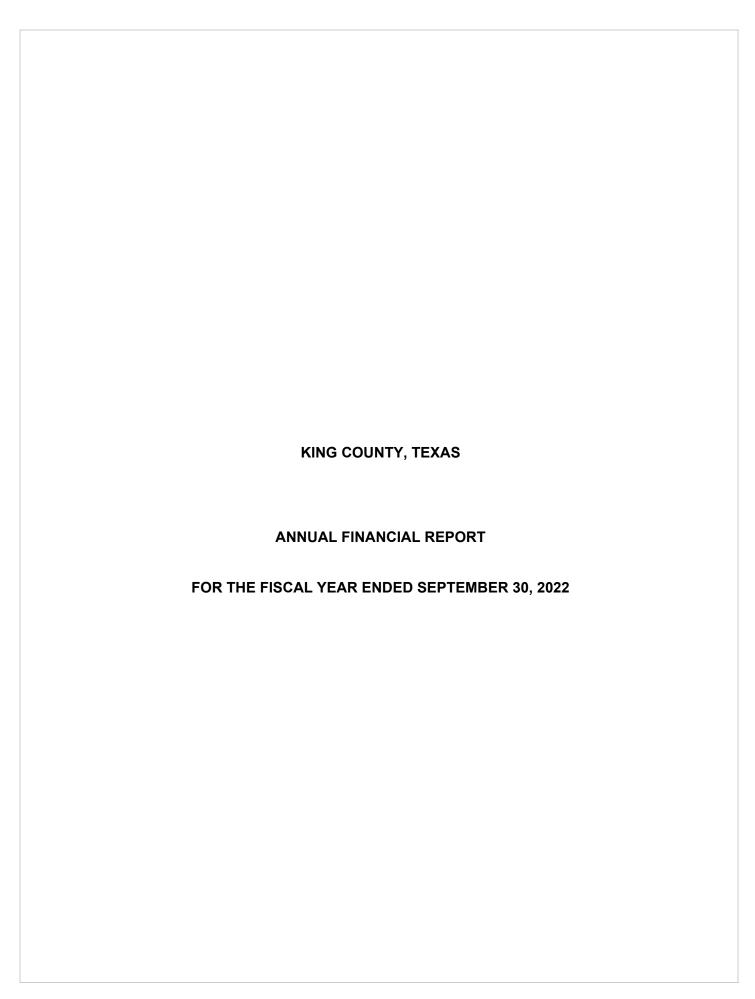
KING COUNTY, TEXAS

ANNUAL FINANCIAL REPORT

FOR THE FISCAL YEAR ENDED SEPTEMBER 30, 2022



KING COUNTY, TEXAS

ANNUAL FINANCIAL REPORT FOR THE YEAR ENDED SEPTEMBER 30, 2022

TABLE OF CONTENTS

	Statement <u>Identification</u>	Page <u>No.</u>
FINANCIAL SECTION		
Independent Auditor's Report		1
Management's Discussion and Analysis (Required Supplementary Information	on)	4
BASIC FINANCIAL STATEMENTS Government-Wide Financial Statements:		
Statement of Net Position	Exhibit A-1	10
Statement of Activities	Exhibit A-2	11
Fund Financial Statements: Balance Sheet – Governmental Funds Reconciliation of the Governmental Funds	Exhibit A-3	12
Balance Sheet to the Statement of Net Position Statement of Revenues, Expenditures, and	Exhibit A-4	13
Changes in Fund Balances – Governmental Funds Reconciliation of the Statement of Revenues, Expenditures, and	Exhibit A-5	14
Changes in Fund Balances to the Statement of Activities Fiduciary Financial Statement:	Exhibit A-6	15
Statement of Fiduciary Net Position	Exhibit A-7	16
Statement of Changes in Fiduciary Net Position	Exhibit A-8	17
NOTES TO FINANCIAL STATEMENTS		18
REQUIRED SUPPLEMENTARY INFORMATION		
Schedule of Changes in Net Pension (Asset) Liability and Related Ratios	Exhibit B-1	34
Schedule of Employer Contributions	Exhibit B-2	35
Budgetary Comparison – General Fund	Exhibit B-3	36
Notes to Required Supplementary Information		37
COMBINING STATEMENTS		
Combining Balance Sheet – Non-Major Governmental Funds Combining Statement of Revenues, Expenditures, and Changes	Exhibit C-1	38
in Fund Balances – Non-Major Governmental Funds	Exhibit C-2	39
OTHER INFORMATION REQUIRED BY GOVERNMENT AUDITING STANDAR Report on Internal Control Over Financial Reporting and on Compliance and Other Matters Based on an Audit of Financial Statements	RDS	
Performed in Accordance with Government Auditing Standards		40

BOLINGER, SEGARS, GILBERT & MOSS, L.L.P.

PHONE: (806) 747-3806

FAX: (806) 747-3815

8215 NASHVILLE AVENUE

LUBBOCK, TEXAS 79423-1954

Independent Auditor's Report

To the Honorable Judge and Members of the Commissioners' Court of King County, Texas

Report on the Audit of the Financial Statements

Opinions

We have audited the accompanying financial statements of the governmental activities, each major fund, and the aggregate remaining fund information of King County, Texas, as of and for the fiscal year ended September 30, 2022, and the related notes to the financial statements, which collectively comprise the County's basic financial statements as listed in the table of contents.

In our opinion, the financial statements referred to above present fairly, in all material respects, the respective financial position of the governmental activities, each major fund, and the aggregate remaining fund information of King County, Texas as of September 30, 2022, and the respective changes in financial position thereof for the year then ended in accordance with accounting principles generally accepted in the United States of America.

Basis for Opinions

We conducted our audit in accordance with auditing standards generally accepted in the United States of America (GAAS) and the standards applicable to financial statements contained in *Government Auditing Standards*, issued by the Comptroller General of the United States. Our responsibilities under those standards are further described in the Auditor's Responsibilities for the Audit of the Financial Statements section of our report. We are required to be independent of King County, Texas (the County) and to meet our other ethical responsibilities, in accordance with the relevant ethical requirements relating to our audit. We believe that the audit evidence we have obtained is sufficient and appropriate to provide a basis for our audit opinions.

Responsibilities of Management for the Financial Statements

Management is responsible for the preparation and fair presentation of the financial statements in accordance with accounting principles generally accepted in the United States of America, and for the design, implementation, and maintenance of internal control relevant to the preparation and fair presentation of financial statements that are free from material misstatement, whether due to fraud or error.

In preparing the financial statements, management is required to evaluate whether there are conditions or events, considered in the aggregate, that raise substantial doubt about the County's ability to continue as a going concern for twelve months beyond the financial statement date, including any currently known information that may raise substantial doubt shortly thereafter.

Auditor's Responsibilities for the Audit of the Financial Statements

Our objectives are to obtain reasonable assurance about whether the financial statements as a whole are free from material misstatement, whether due to fraud or error, and to issue an auditor's report that includes our opinions. Reasonable assurance is a high level of assurance but is not absolute assurance and therefore is not a guarantee that an audit conducted in accordance with GAAS and *Government Auditing Standards* and will always detect a material misstatement when it exists. The risk of not detecting a material misstatement resulting from fraud is higher than for one resulting from error, as fraud may involve collusion, forgery, intentional omissions, misrepresentations, or the override of internal control. Misstatements are considered material if, individually or in the aggregate, they would influence the judgement made by a reasonable user based the financial statements.

In performing an audit in accordance with GAAS and Government Auditing Standards we:

- Exercise professional judgment and maintain professional skepticism throughout the audit.
- Identify and assess the risks of material misstatement of the financial statements, whether
 due to fraud or error, and design and perform audit procedures responsive to those risks.
 Such procedures include examining, on a test basis, evidence regarding the amounts and
 disclosures in the financial statements.
- Obtain an understanding of internal control relevant to the audit in order to design audit
 procedures that are appropriate in the circumstances, but not for the purpose of expressing
 an opinion on the effectiveness of the County's internal control. Accordingly, no such opinion
 is expressed.
- Evaluate the appropriateness of accounting policies used and the reasonableness of significant accounting estimates made by management, as well as evaluate the overall presentation of the financial statements.
- Conclude whether, in our judgment, there are conditions or events, considered in the aggregate, that raise substantial doubt about the County's ability to continue as a going concern for a reasonable period of time.

We are required to communicate with those charged with governance regarding, among other matters, the planned scope and timing of the audit, significant audit findings, and certain internal control–related matters that we identified during the audit.

Required Supplementary Information

Accounting principles generally accepted in the United States of America require that the management's discussion and analysis, schedule of changes in net pension asset/liability and related ratios, schedule of employer contributions, and budgetary comparison information be presented to supplement the basic financial statements. Such information, although not a part of the basic financial statements, is required by the Governmental Accounting Standards Board, who considers it to be an essential part of financial reporting for placing the basic financial statements in an appropriate operational, economic, or historical context. We have applied certain limited procedures to the required supplementary information in accordance with auditing standards generally accepted in the United States of America, which consisted of inquiries of management about the methods of preparing the information and comparing the information for consistency with management's responses to our inquiries, the basic financial statements, and other knowledge we obtained during our audit of the basic financial statements. We do not express an opinion or provide any assurance on the information because the limited procedures do not provide us with sufficient evidence to express an opinion or provide any assurance.

Other Information

Our audit was conducted for the purpose of forming opinions on the financial statements that collectively comprise the County's basic financial statements. The combining statements are presented for purposes of additional analysis and are not a required part of the basic financial statements.

The combining statements are the responsibility of management and were derived from and relate directly to the underlying accounting and other records used to prepare the basic financial statements. Such information has been subjected to the auditing procedures applied in the audit of the basic financial statements and certain additional procedures, including comparing and reconciling such information directly to the underlying accounting and other records used to prepare the basic financial statements or to the basic financial statements themselves, and other additional procedures in accordance with auditing standards generally accepted in the United States of America. In our opinion, the additional schedules are fairly stated, in all material respects, in relation to the basic financial statements as a whole.

Other Reporting Required by Government Auditing Standards

In accordance with *Government Auditing Standards*, we have also issued our report March 7, 2023, on our consideration of the County's internal control over financial reporting and on our tests of its compliance with certain provisions of laws, regulations, contracts, and grant agreements and other matters. The purpose of that report is to describe the scope of our testing of internal control over financial reporting and compliance and the results of that testing, and not to provide an opinion on internal control over financial reporting or on compliance. That report is an integral part of an audit performed in accordance with *Government Auditing Standards* in considering of the County's internal control over financial reporting and compliance.

Bolinger, Segars, Bilbert & Mass LLP

Certified Public Accountants

Lubbock, Texas

March 7, 2023

KING COUNTY, TEXAS

MANAGEMENT'S DISCUSSION AND ANALYSIS (Required Supplementary Information)

This section of King County's (the County) annual financial report presents our discussion and analysis of the County's financial performance during the fiscal year ended September 30, 2022. Please read it in conjunction with the County's financial statements.

FINANCIAL HIGHLIGHTS

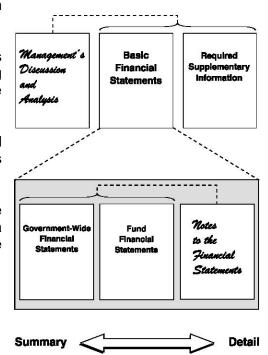
- The County's total combined net position was \$6,852,755 at September 30, 2022. Of this amount, \$3,374,295 (unrestricted net position) may be used to meet the County's ongoing obligations.
- During the year, the County's expenses were \$489,301 more than the \$1,735,298 generated in taxes and other revenues for governmental activities.
- The General Fund reported a fund balance this year of \$3,346,142, of which \$3,011,599 is the unassigned fund balance and is available for spending at the government's discretion.

OVERVIEW OF THE FINANCIAL STATEMENTS

This annual report consists of three parts—management's discussion and analysis (this section), the basic financial statements, and required supplementary information. The basic financial statements include two kinds of statements that present different views of the County:

- The first two statements are Government-Wide Financial Statements that provide both long-term and short-term information about the County's overall financial status.
- The remaining statements are Fund Financial Statements that focus on individual parts of the government, reporting the County's operations in more detail than the government-wide statements.
- The Governmental Funds statements tell how general government services were financed in the short-term as well as what remains for future spending.
- Fiduciary Fund statements provide information about the financial relationships in which the County acts solely as a trustee or agent for the benefit of others, to whom the resources in question belong.

Figure A-1. Required Components of the County's Annual Financial Report



The financial statements also include notes that explain some of the information in the financial statements and provide more detailed data. The statements are followed by a section of required supplementary information that further explains and supports the information in the financial statements. Figure A-1 shows how the required parts of this annual report are arranged and related to one another.

Figure A-2 summarizes the major features of the County's financial statements, including the portion of the County's government they cover and the types of information they contain. The remainder of this overview section of management's discussion and analysis explains the structure and contents of each of the statements.

FIGURE A-2
MAJOR FEATURES OF THE COUNTY'S GOVERNMENT-WIDE AND FUND STATEMENTS

Type of Statement	Government-Wide	Governmental Funds	Fiduciary Funds
Scope	Entire County's government (except fiduciary funds)	The activities of the County that are not proprietary or fiduciary	Instances in which the County is the trustee or agent for someone else's resources
Possived financial	Statement of net position	Balance Sheet	Statement of fiduciary net position
Required financial statements	Statement of activities	Statement of revenues, expenditures and changes in fund balances	Statement of changes in fiduciary net position
Accounting basis and measurement focus	Accrual accounting and economic resource focus	Modified accrual accounting and current financial resources focus	Accrual accounting and economic resources focus
Type of asset/liability information	All assets and liabilities, both financial and capital, short-term and long-term	Only assets expected to be used up and liabilities that come due during the year or soon thereafter; no capital assets included	All assets and liabilities, both short-term and long-term; the County's funds do not currently contain capital assets, although they can
Type of flow/outflow	All revenues and expenses during year, regardless of when cash is received or paid	Revenues for which cash is received during or soon after the end of the year; expenditures when goods or services are received	All revenues and expenses during year; regardless of when cash is received or paid

Government-Wide Statements

The government-wide statements are designed to provide readers with a broad overview of the County's finances, using accounting methods similar to those used by private-sector companies. The Statement of Net Position (Page 10) presents information on all of the County's assets and liabilities, with the difference between the two reported as net position. Over time, increases or decreases in net position may serve as a useful indicator of whether the County's financial position is improving or deteriorating when examined in conjunction with nonfinancial factors. The Statement of Activities (Page 11) presents information showing how the government's net position changed during the fiscal year. All changes in net position are reported as soon as the underlying event giving rise to the change occurs, regardless of the timing of related cash flows.

Both of these government-wide financial statements distinguish functions of the County that are principally supported by taxes and intergovernmental revenues (governmental activities) from other functions that are intended to recover all or a significant portion of their costs through user fees and charges (business-type activities). Governmental activities include general government, public safety, road and bridge, extension services, and culture and recreation. These activities are financed primarily by property taxes and grants.

Fund Financial Statements

The Fund Financial Statements provide more detailed information about the County's most significant funds – not the County as a whole. Funds are groupings of related accounts that the County uses to keep track of specific sources of funding and spending for particular purposes. The County, like other state and local governments, uses funds to show compliance with finance-related legal requirements as well as to control and manage money for other particular purposes.

The County has two types of funds:

• Governmental funds—Most of the County's basic services are included in governmental funds, which focus on short-term inflows and outflows of available resources and the balances of these resources that are available at the end of the year. Because the focus of governmental funds is narrower than that of the government-wide financial statements, it is useful to compare the information presented for governmental funds with similar information presented for governmental activities in the government-wide financial statements. By doing so, readers may better understand the long-term impact of the government's near term financing decisions. Both the Governmental Fund Balance Sheet and the Governmental Fund Statement of Revenues, Expenditures, and Changes in Fund Balances provide a reconciliation to facilitate this comparison between governmental funds and governmental activities. These reconciliations can be found on pages 13 and 15 of the basic financial statements section.

The County's primary governmental fund is the General Fund which is used to account for all financial resources except those required to be accounted for in another fund.

Special revenue funds are used to account for proceeds of specific revenue source that are legally restricted to expenditures for specific purposes or to finance particular functions or activities of the County.

The County adopts an annual appropriated budget for its General Fund. A budgetary comparison schedule has been provided on page 36 to demonstrate compliance with this budget.

Fiduciary funds—The County is the trustee, or fiduciary, for certain funds. The County is responsible
for ensuring that the assets reported in these funds are used for their intended purposes. All of the
County's fiduciary activities are reported in a separate statement of fiduciary net position on page 16
and statement of changes in fiduciary net position on page 17. Fiduciary funds are not reflected in the
government-wide financial statements because the County cannot use these assets to finance its
operations.

FINANCIAL ANALYSIS OF THE COUNTY AS A WHOLE

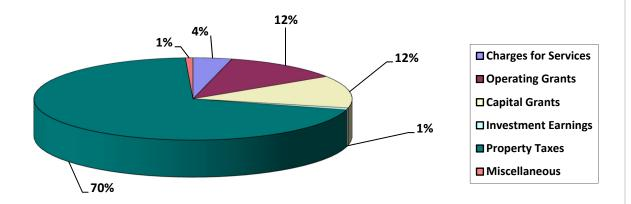
The County's combined net position was \$6,852,755 at September 30, 2022. The largest portion of the County's net position, \$3,472,347, reflects its cash, investments, accounts receivable, and inventories, with the remainder \$3,354,648 reported as capital assets and \$717,296 as net pension asset.

Table A-1 King County's Net Position

(in thousands)

		mber 30,	ber 30,		
		2022		2021	
Current and Other Assets Capital and Non-Current Assets	\$	3,472 4,072	\$	3,991 3,472	
Total Assets	\$	7,544	\$	7,463	
Deferred Outflows of Resources	\$	210	\$	473	
Current Liabilities Non-Current Liabilities	\$	18 86	\$	109 52	
Total Liabilities	\$	104	\$	161	
Deferred Inflows of Resources Net Position	\$	797	\$	433	
Net Investment in Capital Assets Restricted Unrestricted	\$ 	3,275 204 3,374	\$	3,379 158 3,805	
Total Net Position	\$	6,853	\$	7,342	

Changes in Net Position - The County's net position decreased by \$489,301 during the current fiscal year.



Governmental Activities - Total revenues for the fiscal year ending September 30, 2022 were \$1,735,298. Approximately 70% of the County's revenue comes from taxes, while 4% comes from charges for services. Investment income accounts for approximately 1% of total revenues. Operating grants, capital grants, and miscellaneous revenues account for 25% of total revenues.

Expenses decreased by approximately \$115,000 from the prior year (about a 5.50% decrease).

Table A-2 King County Changes in Net Position

(in thousands)

	September 30,				
	2022			2021	
Revenues:					
Program Revenues					
Charge for Services	\$	68	\$	50	
Operating Grants and Contributions		207		94	
Capital Grants and Contributions		220			
General Revenues					
Property Taxes		1,213		1,572	
Investment Earnings		14		25	
Miscellaneous		14		23	
Sale of Property				106	
Total Revenues	\$	1,736	\$	1,870	
Expenses:					
General Administration	\$	687	\$	658	
Judicial		111		135	
Public Safety		247		210	
Road and Bridge		1,006		927	
Culture and Recreation		86		90	
Extension Service		88		90	
Total Expenses	\$	2,225	\$	2,110	
Increase in Net Position	\$	(489)	\$	(240)	
Beginning Net Position		7,342		7,582	
Ending Net Position	\$	6,853	\$	7,342	

FINANCIAL ANALYSIS OF THE COUNTY'S FUNDS

As of the end of the fiscal year, the County's General Fund reported a fund balance of \$3,346,142, a decrease of \$552,608 under the prior year. The unassigned fund balance is \$3,011,599 and is available for spending at the government's discretion.

As a measure of the fund's liquidity, it may be useful to compare unassigned fund balances to total fund expenditures. Unassigned fund balances represent 131% of total General Fund expenditures.

General Fund Budgetary Highlights - At the end of the year, actual expenditures were \$197,609 over final budgeted amounts with unbudgeted grant expenditures. Actual revenues were over final budgeted amounts by \$276,295 with unbudgeted grant revenues.

CAPITAL ASSETS AND DEBT ADMINISTRATION

Capital Assets — As of September 30, 2022, the County had invested \$7.4 million in a broad range of capital assets, including land, buildings and improvements, vehicles, and equipment.

Events affecting capital assets during the year were:

Purchased a large brush truck

More detailed information about the County's capital assets can be found on page 25.

Table A-3 King County's Capital Assets

(in thousands)

	September 30,					
		2022		2021		
Land	\$	32	\$	32		
Buildings and Improvements		4,395		4,395		
Vehicles and Equipment		2,965		2,711		
Total	\$	7,392	\$	7,138		
Total Accumulated Depreciation	\$	4,037	\$	3,666		
Net Capital Assets	\$	3,355	\$	3,472		

Long-Term Debt — The County has a financing lease obligation in the amount of \$79,285 at September 30, 2022. This financing lease is related to the 2020 Mack Truck.

ECONOMIC FACTORS AND NEXT YEAR'S BUDGETS AND RATES

- The appraised value used for the 2022-2023 budget preparation is estimated to be \$248,908,210, up 96% from 2021.
- The tax rate established for 2022 is \$0.9347, the same rate used for 2021.
- Inflationary trends in the region compare favorably to national indices.

These factors and others were taken into consideration when preparing the General Fund budget for the 2022 fiscal year.

Amounts available for appropriation in the General Fund budget are \$2,504,770, a increase of 71.3% over the final 2021-2022 budget of \$1,461,842.

Budgeted expenditures are expected to increase approximately 7.1% to \$2,504,770.

If these estimates are realized, the County's budgetary General Fund balance is expected to remain unchanged.

CONTACTING THE COUNTY'S FINANCIAL MANAGEMENT

This financial report is designed to provide our citizens, taxpayers, customers, investors, and creditors with a general overview of the County's finances and to demonstrate the County's accountability for the money it receives. Questions concerning any of the information provided in this report or requests for additional financial information should be directed to the Office of the King County Treasurer, County Courthouse, Highway 82, Guthrie, Texas 79236.



-10-KING COUNTY, TEXAS

Exhibit A-1

STATEMENT OF NET POSITION SEPTEMBER 30, 2022

ASSETS:		Primary Government overnmental Activities
ASSETS: Cash and Cash Equivalents Investments - Current Interest Receivable Taxes and Accounts Receivables, net Due From Other Governments Office Receivables, net Inventory Noncurrent Assets Net Pension Asset Capital Assets (Net of Accumulated Depreciation): Land	\$	524,870 2,741,914 11,541 2,601 19,370 1,335 170,716 717,296
Buildings and Improvements Machinery and Equipment Total Assets	\$ <u></u>	2,562,321 760,092 7,544,291
DEFERRED OUTFLOWS OF RESOURCES: Pension Plan - Employer Contributions Made After Measurement Period Pension Plan - Assumption Changes Pension Plan - Difference in Expected and Actual Experience Total Deferred Outflows of Resources	\$ \$	64,714 91,347 53,711 209,772
LIABILITIES: Accounts Payable Noncurrent Liabilities Due Within One Year Due in More Than One Year Accrued Compensated Absences Total Liabilities	\$ 	18,456 14,947 64,338 6,191 103,932
DEFERRED INFLOWS OF RESOURCES: Unearned Revenues - Unspent Grant Funds Pension Plan - Difference in Projected and Actual Earnings Total Deferred Inflows of Resources	\$ 	64,543 732,833 797,376
NET POSITION: Net Investment in Capital Assets Restricted For Road & Bridge Sheriff Education JP Technology Courthouse Security Records Management Cemetery Unrestricted	\$	3,275,363 156,095 4,358 657 380 33,875 7,732 3,374,295
Total Net Position The accompanying notes are an integral part of this statement.	\$	6,852,755

-11-KING COUNTY, TEXAS

Exhibit A-2

STATEMENT OF ACTIVITIES FOR THE YEAR ENDED SEPTEMBER 30, 2022

Functions/Programs	_	Expenses		nes, Fees & harges for Services	J	am Revenues Operating Grants & ontributions	Ca Gran	pital ts and butions	F 	let (Expense) Revenue and Changes in Net Position Primary Gov. Governmental Activities
PRIMARY GOVERNMENT:										
Governmental Activities General Government Judicial	\$	687,320 111,128	\$	30,075 15,398	\$	26,801 28,290	\$		\$	(630,444) (67,440)
Public Safety Road and Bridge Cultural and Recreation		247,160 1,005,887 85,732		22,825		151,859	22	0,000		(4,335) (854,028) (85,732)
Extension Service Total Governmental Activities	\$	87,372 2,224,599	<u> </u>	68,298	<u> </u>	206,950	\$ 22	0,000	<u> </u>	(87,372) (1,729,351)
Total Governmental Admitted	· -	al Revenues:	Ψ	00,200	Ψ	200,000	Ψ	0,000	Ψ_	(1,720,001)
	Pi In	roperty Taxes vestment Earr iscellaneous li	_						\$	1,213,153 13,562 13,335
	IVI			eneral Reven	ues				\$	1,240,050
	_	e in Net Positi							\$	(489,301)
		sition - Beginr sition - Ending							\$	7,342,054 6,852,755

-12-KING COUNTY, TEXAS

Exhibit A-3

BALANCE SHEET GOVERNMENTAL FUNDS SEPTEMBER 30, 2022

ASSETS:		Major Fund General Fund		Nonmajor overnmental Funds	_	Total Governmental Funds
Cash and Cash Equivalents	\$	485,600	\$	39,270	\$	524,870
Investments - Current		2,741,914	•	,	·	2,741,914
Taxes Receivable		9,576				9,576
Allowance for Uncollectible Taxes (Credit)		(6,975)				(6,975)
Due From Other Governments		19,370				19,370
Interest Receivable		11,541				11,541
Inventory	_	170,716				170,716
Total Assets	\$	3,431,742	\$	39,270	\$	3,471,012
LIABILITIES:						
Accounts Payable	\$	18,456	\$		\$	18,456
Total Liabilities	\$	18,456	\$	0	\$	18,456
DEFERRED INFLOWS OF RESOURCES: Unearned Revenues - Unspent Grant Funds Unavailable Revenue - Property Taxes Total Deferred Inflows of Resources	\$ 	64,543 2,601 67,144	\$ 	0	\$ 	64,543 2,601 67,144
		_				
FUND BALANCES:						
Nonspendable:	Φ.	470 740	Φ.		Φ.	470.740
Inventory Restricted For:	\$	170,716	\$		\$	170,716
Road & Bridge		156,095				156,095
Sheriff Education		156,095		4,358		4,358
JP Technology				657		657
Courthouse Security				380		380
Records Management				33,875		33,875
Cemetery		7,732		,-		7,732
Unassigned:						
Reported in the General Fund	_	3,011,599			_	3,011,599
Total Fund Balances	\$	3,346,142	\$	39,270	\$	3,385,412
Total Liabilities, Deferred Inflows of						
Resources, and Fund Balances	\$	3,431,742	\$	39,270	\$	3,471,012

-13-KING COUNTY, TEXAS

Exhibit A-4

RECONCILIATION OF THE GOVERNMENTAL FUNDS BALANCE SHEET TO THE STATEMENT OF NET POSITION SEPTEMBER 30, 2022

Total Fund Balances - Governmental Funds Balance Sheet	\$ 3,385,412
Amounts reported for governmental activities in the Statement of Net Position (SNP) are different because:	
Capital assets used in the governmental activities are not reported in the funds.	3,354,648
Net pension liability/asset and deferred outflows and inflows are not recognized in the governmental funds.	194,235
Payables for compensated absences which are not due in the current period are not reported in the fund.	(6,191)
Obligations for financing leases which are not due in the current period are not reported in the funds.	(79,285)
Revenues unavailable to pay for current period expenditures are deferred in the funds.	2,601
To record the Justice of the Peace and County/Dist. Clerk Fines.	 1,335
Net Assets of Governmental Activities - Statement of Net Position	\$ 6,852,755

-14-KING COUNTY, TEXAS

Exhibit A-5

STATEMENT OF REVENUES, EXPENDITURES, AND CHANGES IN FUND BALANCES GOVERNMENTAL FUNDS FOR THE YEAR ENDED SEPTEMBER 30, 2022

_	_	Major Fund General Fund		Nonmajor overnmental Funds	_	Total Governmental Funds
Revenue: Property Taxes License and Permits Intergovernmental Revenue and Grants Charges for Services Fines and Fees Investment Earnings Rents and Royalties Other Revenue Total Revenues	\$ —	1,215,006 30,075 426,352 15,398 16,771 21,200 1,200 12,135 1,738,137	\$ 	598 5,854 	\$ 	1,215,006 30,075 426,950 15,398 22,625 21,200 1,200 12,135 1,744,589
Expenditures: Current:		1,100,101		3,15=	· <u>—</u>	,,,,,,,,,,,,,,,,,,,,,,,,,,,,,,,,,,,,,,,
General Government Judicial Public Safety Road & Bridge Cultural and Recreation Extension Service	\$	670,089 88,927 467,190 914,513 59,669 90,357	\$	3,389	\$	673,478 88,927 467,190 914,513 59,669 90,357
Total Expenditures Excess of Expenses Over Revenues	\$ \$	2,290,745 (552,608)	\$ \$	3,389	\$ \$	2,294,134 (549,545)
Net Change in Fund Balances	\$	(552,608)	\$	3,063	\$	(549,545)
Fund Balances - Beginning		3,898,750		36,207		3,934,957
Fund Balances - Ending	\$	3,346,142	\$	39,270	\$	3,385,412

-15-KING COUNTY, TEXAS

Exhibit A-6

RECONCILIATION OF THE STATEMENT OF REVENUES, EXPENDITURES, AND CHANGES IN FUND BALANCES TO THE STATEMENT OF ACTIVITIES FOR THE YEAR ENDED SEPTEMBER 30, 2022

Net Change in Fund Balances - Total Governmental Funds	\$ (549,545)
Amounts reported for governmental activities in the Statement of Activities (SOA) are different because:	
Current year capital outlay payments are expenditures in the Fund Financial Statements, but they should be shown as increases in capital assets in the Government-Wide Financial Statements. The net effect of removing the current year capital outlay is to increase net assets.	253,503
Depreciation is not recognized as an expense in governmental funds since it does not require the use of current financial resources. The net effect of the current year's depreciation is to decrease net assets.	(371,213)
Principal payments are recorded as expenditures in the funds but excluded in the SOA.	14,202
Net change in pension expense to convert amounts paid in for the governmental funds to accrued pension expense for governmental activities.	175,919
Compensated absences are reported as the amount earned in the SOA but as the amount paid in the funds.	(2,876)
To record the change in the Justice of the Peace and County/Dist. Clerk fines receivable.	200
The change in accrued interest income on investments is reflected in the SOA.	(7,638)
Certain property tax revenues are deferred in the funds. This is the change in these amounts this year.	 (1,853)
Change in Net Position of Governmental Activities - Statement of Activities	\$ (489,301)

-16-KING COUNTY, TEXAS

Exhibit A-7

STATEMENT OF FIDUCIARY NET POSITION FIDUCIARY FUNDS SEPTEMBER 30, 2022

	_	Custodial Funds
ASSETS:	_	
Cash and Cash Equivalents	\$_	9,641
LIABILITIES:		
Due to Others	\$_	0
NET POSITION:		
Unrestricted Net Position	\$_	9,641

-17-KING COUNTY, TEXAS

Exhibit A-8

STATEMENT OF CHANGES IN FIDUCIARY NET POSITION FIDUCIARY FUNDS FOR THE YEAR ENDED SEPTEMBER 30, 2022

	Custodial Funds
ADDITIONS	
Tax Levy and Adjustments Fines and Fees Collected Other	\$ 2,868,941 70,903 6,881
Total Additions	\$ 2,946,725
DEDUCTIONS	
Tax Distributions Fines and Fees Distributed Other	\$ 2,866,834 69,963 5,480
Total Deductions	\$ 2,942,277
Change in Net Position	\$ 4,448
NET POSITION	
October 1, 2021 (Beginning)	 5,193
September 30, 2022 (Ending)	\$ 9,641



-18-KING COUNTY, TEXAS

NOTES TO FINANCIAL STATEMENTS FOR THE FISCAL YEAR ENDED SEPTEMBER 30, 2022

I. SUMMARY OF SIGNIFICANT ACCOUNTING POLICIES

A. REPORTING ENTITY

The authority of county governments and their specific functions and responsibilities are created by and are dependent upon laws and legal regulations of the Texas State Constitution and V.A.C.S. King County, Texas (the County) operates under a county judge/commissioners court type of government as provided by state statute.

The accounting and reporting framework and the more significant accounting principles and practices are discussed in subsequent sections of this note. The remainder of the notes are organized to provide explanations, including required disclosures, of the County's financial activities for the fiscal year ended September 30, 2022.

The County is a body, corporate and political, which performs all local government functions within its jurisdiction. The County is governed by an elected County Judge and four County Commissioners elected from individual precincts. The Judge and four Commissioners form the governing body, the Commissioners' Court. Various branches of the County government are led by duly elected officials who serve in their positions. These other elected officials are responsible only to the voters for their performance and for the operations of their individual offices but must seek budget approval from the Commissioners' Court. There are no component units (other governmental entities) over which the County exercises significant controls or has oversight responsibility.

B. GOVERNMENT-WIDE AND FUND FINANCIAL STATEMENTS

The Statement of Net Position and the Statement of Activities are Government-Wide Financial Statements. They report information on all of the King County non-fiduciary activities with most of the interfund activities removed. Governmental activities include programs supported primarily by taxes, fines and fees, grants, and other intergovernmental revenues.

The Statement of Activities presents a comparison between expenses and program revenues for each function of the County's governmental activities. Direct expenses are those that are specifically associated with a program or function and, therefore, are clearly identifiable to a particular function. Program revenues include a) fees, fines, and charges paid by the recipients of goods or services offered by the program, and b) grants and contributions that are restricted to meeting the operational or capital requirements of a particular program. Revenues that are not classified as program revenues, including all taxes, are presented as general revenues.

Interfund activities between governmental funds appear as due to/due from on the Governmental Fund Balance Sheet and as other resources and other uses on the Governmental Fund Statement of Revenues, Expenditures, and Changes in Fund Balance. All interfund transactions between governmental funds are eliminated on the Government-Wide Statements. Interfund activities between governmental funds and fiduciary funds remain as due to/due from on the Government-Wide Statement of Activities.

-19-KING COUNTY, TEXAS

NOTES TO FINANCIAL STATEMENTS FOR THE FISCAL YEAR ENDED SEPTEMBER 30, 2022

The fund financial statements provide reports on the financial condition and results of operations for two fund categories – governmental and fiduciary. Since the resources in the fiduciary funds cannot be used for the County's operations, they are not included in the Government-Wide Financial Statements. The County considers some governmental funds major and reports their financial condition and results of operations in a separate column.

C. MEASUREMENT FOCUS, BASIS OF ACCOUNTING, AND FINANCIAL STATEMENT PRESENTATION

The Government-Wide Financial Statements use the economic resources measurement focus and the accrual basis of accounting. Revenues are recorded when earned and expenses are recorded when a liability is incurred, regardless of the timing of the related cash flows. Property taxes are recognized as revenues in the year for which they are levied. Grants and similar items are recognized as revenue as soon as all eligibility requirements imposed by the provider have been met.

Governmental fund financial statements use the current financial resources measurement focus and the modified accrual basis of accounting. With this measurement focus, only current assets, current liabilities and fund balances are included on the balance sheet. Operating statements of these funds present net increases and decreases in current assets (i.e., revenues and other financing sources and expenditures and other financing uses).

Under the modified accrual basis of accounting, revenues are recognized in the accounting period in which they become measurable and available. Available means collectible within the current period or expected to be collected within 60 days after year end and be used to pay liabilities of the current period. Expenditures are generally recognized in the accounting period in which the fund liability is incurred, if measurable. Exceptions to this general rule include principal and interest on general long-term obligations which are recognized when due. This exception is in conformity with generally accepted accounting principles.

Property tax revenues and sales tax receipts are considered measurable and available when collected by the respective intermediary collecting agency and recognized as revenue at that time. Property tax revenues are considered measurable at the time of levy and are recognized as deferred revenue and taxes receivable, net of an allowance for estimated uncollectible taxes, at that time. Property tax revenues are considered available if collected within 60 days subsequent to year end. However, the amount of taxes collected in the period 60 days subsequent to year end are considered immaterial and not recorded as current year revenue. All tax collections expected to be received subsequent to year end are, therefore, reported as deferred revenues. Licenses and permits, fines and forfeits, and miscellaneous revenues are recorded as revenues when received in cash because they are generally not measurable until actually received. Investment earnings are recorded on the accrual basis in all funds.

-20-KING COUNTY, TEXAS

NOTES TO FINANCIAL STATEMENTS FOR THE FISCAL YEAR ENDED SEPTEMBER 30, 2022

Intergovernmental revenues are recorded on a basis applicable to the legal and contractual requirements of the individual grant programs. If funds must be expended on the specific purpose or project before any amounts will be paid to the County, revenues are recognized as the expenditures or expenses are recorded. If funds are virtually unrestricted and irrevocable, except for failure to comply with required compliance requirements, revenues are recognized when received or susceptible to accrual. Federal and State grants awarded on the basis of entitlement periods are recorded as intergovernmental receivables and revenues when entitlement occurs. All other federal reimbursable-type grants are recorded as intergovernmental receivables and revenues when the related expenditures are incurred.

Fiduciary Funds are accounted for on a flow of economic resources measurement focus and utilize the accrual basis of accounting. This basis of accounting recognizes revenues in the accounting period in which they are earned and become measurable and expenses in the accounting period in which they are incurred and become measurable.

D. FUND ACCOUNTING

The County applies GASB Statement No. 54, Fund Balance Reporting and Governmental Fund Type Definitions for the fiscal year ended September 30, 2022. This Statement establishes criteria for classifying governmental fund balances into specifically defined classifications. Classifications are hierarchical and are based primarily on the extent to which the County is bound to honor constraints on the specific purposes for which the amounts in the funds may be spent. Application of the Statement requires the County to classify and report amounts in the appropriate fund balance classifications. The County's accounting and finance policies are used to interpret the nature and/or requirements of the funds and their corresponding assignment of restricted, committed, assigned, or unassigned. From interpretation of the adopted policy the County will spend its fund in the following order: Committed, Assigned, and Unassigned, if more than one classification of fund balance is available.

The County reports the following classifications:

Nonspendable Fund Balance – Nonspendable fund balances are amounts that cannot be spent because they are either (a) not in spendable form – such as inventory or prepaid insurance or (b) legally or contractually required to be maintained intact – such as a trust that must be retained in perpetuity.

Restricted Fund Balance – Restricted fund balances are restricted when constraints placed on the use of resources are either (a) externally imposed by creditors, grantors, contributors, or laws or regulations of other governments or (b) imposed by law through constitutional provisions or enabling legislation.

Restrictions are placed on fund balances when legally enforceable legislation establishes the County's right to assess, levy, or charge fees to be used for a specific purpose – such as the County's property tax revenue for debt service requirements, which must be used to repay debt. Legal enforceability means that the County can be compelled by an external party to use resources created by enabling legislation only for the purposes specified by the legislation.

-21-KING COUNTY, TEXAS

NOTES TO FINANCIAL STATEMENTS FOR THE FISCAL YEAR ENDED SEPTEMBER 30, 2022

Committed Fund Balance – Committed fund balances are amounts that can only be used for specific purposes as a result of constraints imposed by the Commissioners' Court. Committed amounts cannot be used for any other purposes unless the Commissioners' Court removes those constraints by taking the same type of actions (legislation, resolution, and ordinance). Committed fund balances include non-liquidated encumbrances at year end that are carried forward to the next fiscal year. Amounts in the committed fund balance classification may be used for other purposes with appropriate due process by the Commissioners' Court. Committed fund balances differ from restricted balances because the constraints on their use do not come from outside parties, constitutional provisions, or enabling legislation.

Assigned Fund Balance – Assigned fund balances are amounts that are constrained by the County's intent to be used for specific purposes, but are neither restricted nor committed. Intent is expressed by (a) the County Treasurer or (b) an appointed body or official to which the Commissioners' Court has delegated the authority to assign, modify, or rescind amounts to be used for specific purposes.

Assigned fund balance includes (a) all remaining amounts that are reported in governmental funds (other than the General Fund) that are not classified as nonspendable, restricted, or committed, and (b) amounts in the General Fund that are intended to be used for a specific purpose. Specific amounts that are not restricted or committed in a special revenue, capital projects, debt service, or permanent fund, are assigned for purposes in accordance with the nature of their fund type. Assignment with the General Fund conveys that the intended use of those amounts is for specific purposes that are narrower than the general purposes of the County itself.

Unassigned Fund Balance – Unassigned fund balance is the residual classification for the General Fund. This classification represents General Fund balance that has not been assigned to other funds, and that has not been restricted, committed, or assigned to specific purposes within the General Fund.

The accounts of the County are organized on the basis of funds, each of which is considered a separate accounting entity. The operations of each fund are accounted for with a separate set of self-balancing accounts that comprise its assets, liabilities, fund balances, revenues, and expenditures or expenses, as appropriate. Government resources are allocated to and accounted for in individual funds based upon the purposes for which they are to be spent and the means by which spending activities are controlled. County funds do not include funds held by County offices, which are not yet remitted to the County Treasurer. County funds are amounts which have been received by the County Treasurer and which are subject to control by the Commissioners' Court. These various County funds, which are reported as Governmental Funds in the financial statements of this report, are grouped into two fund types: General Fund and Special Revenue Funds. The remaining funds held by other County offices are reported as Fiduciary Funds and are not subject to control by the Commissioner's Court.

The County maintains the following funds:

Major Governmental Fund:

General Fund - The General Fund is the general operating fund of the County. It is used to account for all financial resources except those required to be accounted for in another fund.

-22-KING COUNTY, TEXAS

NOTES TO FINANCIAL STATEMENTS FOR THE FISCAL YEAR ENDED SEPTEMBER 30, 2022

Non-Major Governmental Funds:

Special Revenue Funds - Special Revenue Funds are used to account for the proceeds of specific revenue sources (other than special assessments, expendable trusts, or major capital projects) that are legally restricted to expenditures for specified purposes, or designated to finance particular functions or activities of the County.

Fiduciary Funds:

Fiduciary Funds, which include funds held by County offices, also are used to account for assets held by the County in a trustee capacity or as an agent for individuals, private organizations, other government, and/or other funds. These include Custodial Funds, which are required to recognize revenues and expenses and maintain a net position.

E. OTHER ACCOUNTING POLICIES

- 1. The County considers all highly liquid investments purchased with an original maturity of three months or less to be cash equivalents.
- 2. Capital assets include land, buildings and improvements, and vehicles and equipment and are reported in the applicable governmental activities columns in the Government-Wide Financial Statements. Capital assets are defined by the County as assets with an initial, individual cost of more than \$5,000 and an estimated useful life in excess of two years. Such assets are recorded at historical cost or estimated historical cost if purchased or constructed. Donated capital assets are recorded at estimated fair market value at the date of donation.

The costs of normal maintenance and repairs that do not add to the value of the asset or materially extend assets lives are not capitalized. Major outlays for capital assets and improvements are capitalized as projects are constructed.

Buildings and improvements and vehicles and equipment of the County are depreciated using the straight-line method over the following estimated useful lives:

Assets	Years
Buildings and Improvements	22-40
Vehicles and Equipment	7-10

- 3. The County provides statutory workers' compensation insurance for its employees through Henderson Agency, Inc., an independent insurance provider.
- 4. The County reports inventories of raw material using the first-in, first-out method of valuation. Materials are recorded as expenditures when they are consumed.

-23-KING COUNTY, TEXAS

NOTES TO FINANCIAL STATEMENTS FOR THE FISCAL YEAR ENDED SEPTEMBER 30, 2022

- 5. In addition to assets, the Statement of Net Position will sometimes report a separate section for deferred outflows of resources. This separate financial statement element, deferred outflows of resources, represents a consumption of net position that applies to a future period(s) and so will not be recognized as an outflow of resources (expense/expenditure) until then.
- 6. In addition to liabilities, the balance sheet will sometimes report a separate section for deferred inflows of resources. This separate financial statement element, deferred inflows of resources, represents an acquisition of net position that applies to a future period(s) and so will not be recognized as an inflow of resources (revenue) until that time. The County has only one type of item, which arises only under a modified accrual basis of accounting, which qualifies for reporting in this category. Accordingly, the item, unavailable revenue, is reported only in the governmental funds balance sheet. The governmental funds report unavailable revenues from property taxes. These amounts are deferred and recognized as an inflow of resources in the period that the amounts become available.

II. PROPERTY TAX

Property taxes are levied by October 1st in conformity with Subtitle E, Texas Property Tax Code. Taxes are due on receipt of the tax bill and are delinquent if not paid before February 1st of the year following the year in which imposed. On January 1st of each year, a tax lien attaches to property to secure the payment of all taxes, penalties, and interest ultimately imposed.

The tax rates assessed for the year ended September 30, 2022 to finance maintenance and operations of the County was \$0.6830 per \$100 of assessed valuation. The County also has a Farm-to-Market/Flood Control tax rate of \$0.2517 per \$100 of assessed valuation.

III. DETAILED NOTES ON ALL FUNDS AND ACCOUNT GROUPS

A. DEPOSITS AND INVESTMENTS

Legal and Contractual Provisions Governing Deposits and Investments

The funds of the County must be deposited and invested under the terms of a contract, contents of which are set out in the Depository Contract Law. The depository bank places approved pledged securities for safekeeping and trust with the County's agent bank in an amount sufficient to protect County funds on a day-to-day basis during the period of the contract. The pledge of approved securities is waived only to the extent of the depository bank's dollar amount of Federal Deposit Insurance Corporation (FDIC) insurance.

At September 30, 2022, the carrying amount of the County's deposits was \$524,870 and the bank balance was \$572,522.

-24-KING COUNTY, TEXAS

NOTES TO FINANCIAL STATEMENTS FOR THE FISCAL YEAR ENDED SEPTEMBER 30, 2022

The Public Funds Investment Act (Government Code Chapter 2256) (the Act) contains specific provisions in the areas of investment practices, management reports and establishment of appropriate policies. Among other things, it requires the County to adopt, implement, and publicize an investment policy. That policy must address the following areas: (1) safety of principal and liquidity, (2) portfolio diversification, (3) allowable investments, (4) acceptable risk levels, (5) expected rates of return, (6) maximum allowable stated maturity of portfolio investments, (7) maximum average dollar-weighted maturity allowed based on the stated maturity date for the portfolio, (8) investment staff quality and capabilities, and (9) bid solicitation preferences for certificates of deposit. Statutes authorize the County to invest in (1) obligations of the U.S. Treasury, certain U.S. agencies, and the State of Texas, (2) certificates of deposit, (3) certain municipal securities, (4) money market savings accounts, (5) repurchase agreements, (6) bankers acceptances, (7) mutual funds, (8) investment pools, (9) guaranteed investment contracts, and (10) common trust funds. The Act also requires the County to have independent auditors perform test procedures related to investment practices as provided by the Act. The County is in substantial compliance with the requirements of the Act and with local policies.

The carrying value of investments (certificates of deposit with original maturity of more than three months and investments through Financial Northeastern Companies (FNC)) at September 30, 2022 was \$2,741,914.

Investments, including derivative instruments that are not hedging derivatives, are measured at fair value on a recurring basis. Recurring fair value measurements are those that Governmental Accounting Standards Board require or permit in the statements at the end of each reporting period. Fair value measurements are categorized based on the valuation inputs used to measure an asset's fair value: Level 1 inputs are quoted prices in active markets for identical assets; Level 2 inputs are significant other observable inputs; Level 3 inputs are significant unobservable inputs. The County's investments as of September 30, 2022 were all considered Level 1 and 2.

Policies Governing Deposits and Investments:

In compliance with the Public Funds Investment Act, the County has adopted a deposit and investment policy.

That policy does not address the following risks:

Custodial Credit Risk – Deposits: This is the risk that in the event of bank failure, the County's deposits may not be returned to it. The County was not exposed to custodial credit risk since its deposits at year-end and during the year ended September 30, 2022 were covered by depository insurance or by pledged collateral held by the County's agent bank.

The County's investments are certificates of deposits with FNB Asperment and brokered certificates of deposit and money market funds with FNC. These investments are covered by pledged securities and/or FDIC insurance.

-25-KING COUNTY, TEXAS

NOTES TO FINANCIAL STATEMENTS FOR THE FISCAL YEAR ENDED SEPTEMBER 30, 2022

B. DISAGGREGATION OF RECEIVABLES AND PAYABLES

In the Government-Wide Statement of Net Position, the County reported the following receivables:

	_	Balance	 Allowance	_	Net
Taxes and Accounts Receivables	\$	9,576	\$ 6,975	\$	2,601
Due From Other Governments		19,370			19,370
Interest Receivable		11,541			11,541
Office Receivables	_	1,335		_	1,335
	\$	41,822	\$ 6,975	\$	34,847

Payables at September 30, 2022 were as follows:

C. CAPITAL ASSET ACTIVITY

Capital asset activity for the County for the year ended September 30, 2022 was as follows:

		Balance October 1, 2021	 Additions	_Reti	rements	;	Balance September 30, 2022
Governmental Activities Non-Depreciable Assets				'	_		_
Land	\$_	32,235	\$	\$		\$_	32,235
Total Non-Depreciable Assets	\$	32,235	\$ 0	\$	0	\$_	32,235
Depreciable Assets Buildings and Improvements Vehicles and Equipment	\$	4,394,561 2,711,204	\$ 253,503	\$		\$	4,394,561 2,964,707
Total Depreciable Assets	\$_	7,105,765	\$ 253,503	\$	0	\$_	7,359,268
Totals at Historic Cost	\$_	7,138,000	\$ 253,503	\$	0	\$_	7,391,503
Less Accumulated Depreciation Buildings and Improvement Vehicles and Equipment	\$	1,680,201 1,985,441	\$ 152,039 219,174	\$		\$	1,832,240 2,204,615
Total Accumulated Depreciation	\$_	3,665,642	\$ 371,213	\$	0	\$_	4,036,855
Governmental Activities Capital Assets, Net	\$_	3,472,358	\$ (117,710)	\$	0	\$_	3,354,648

-26-KING COUNTY, TEXAS

NOTES TO FINANCIAL STATEMENTS FOR THE FISCAL YEAR ENDED SEPTEMBER 30, 2022

Current year depreciation expense was charged to governmental functions as follows:

General Government	\$	54,612
Judicial		38,599
Public Safety		49,547
Road and Bridge		189,742
Cultural and Recreation		35,066
Extension Service	_	3,647
Total Depreciation Expense	\$_	371,213

D. RISK MANAGEMENT

Workers' Compensation

During the year ended September 30, 2022, employees of the County were covered by a workers' compensation plan administered by Henderson Agency, Inc. The County paid a contribution of \$14,248 for the year ended September 30, 2022. These figures are subject to change based upon actual payroll figures.

Health Care

During the year ended September 30, 2022, employees of the County were covered by a health insurance plan (the Plan). The County paid 100% of each employee's monthly premium plus 50% for dependent coverage. Employees, at their option, authorized payroll withholdings to pay remaining premiums for dependents. All premiums were paid to a licensed insurer. The Plan was authorized by Article 3.51-2, Texas Insurance Code and was documented by contractual agreement. The cost to the County for the year ended September 30, 2022 was \$175,637.

E. RETIREMENT PENSION PLAN

Plan Description:

The County provides retirement and death benefits for all of its full-time and part-time employees through a non-traditional defined benefit pension plan in TCDRS. The Board of Trustees of TCDRS is responsible for the administration of the statewide agent multiple-employer public employee retirement system consisting of 830 nontraditional defined benefit pension plans. TCDRS in the aggregate issues a Annual Comprehensive Financial Report (ACFR) on a calendar basis. The ACFR is available upon written request from the Board of Trustees at P.O. Box 2034, Austin, Texas 78768-2034.

The plan provisions are adopted by the governing body of the employer, within the options available in the Texas state statutes governing TCDRS. Members can retire at ages 60 and above with eight or more years of service, with 30 years of service regardless of age, or when the sum of their age and years of service equals 75 or more. Members are vested after eight years of service.

-27-KING COUNTY, TEXAS

NOTES TO FINANCIAL STATEMENTS FOR THE FISCAL YEAR ENDED SEPTEMBER 30, 2022

Members are vested after eight years of service but must leave their accumulated contributions in the plan to receive any employer-financed benefit. Members who withdraw their personal contributions in a lump sum are not entitled to any amounts contributed by their employer.

Benefit amounts are determined by the sum of the employee's contributions to the plan, with interest, and employer-financed monetary credits. The level of these monetary credits is adopted by the governing body of the employer within the actuarial constraints imposed by the Texas state statutes governing TCDRS so that the resulting benefits can be expected to be adequately financed by the employer's commitment to contribute. At retirement, death, or disability, the benefit is calculated by converting the sum of the employee's accumulated contributions and the employer-financed monetary credits to a monthly annuity using annuity purchase rates prescribed by the Texas state statutes governing TCDRS.

Pension Plan Fiduciary Net Position:

Detailed information about the TCDRS fiduciary net position is available in a separately-issued ACFR that includes financial statements and required supplementary information mentioned in the above section.

The information provided by TCDRS shows the following information regarding the Pension Plan fiduciary net position for the County as of December 31, 2021.

Net Pension Liability (Asset)	_	Total
Total Pension Liability	\$	5,545,872
Less: Plan Fiduciary Net Position		(6,263,168)
Net Pension Liability (Asset)	\$	(717,296)
Net Position as Percentage of Total Pension Liability		112.93%

Benefits Provided:

TCDRS provides service and disability retirement, as well as death and survivor benefits, to eligible employees (and their beneficiaries). The normal service retirement is at age 60 with eight years of credited service, when the sum of the member's age and years of credited service equals 75 or more years, or after 30 years of service regardless of age. There are no automatic post-employment benefit changes; including automatic COLAs. Ad hoc post-employment benefit changes, including ad hoc COLAs can be granted by the Texas Legislature as noted in the plan description above.

Contributions:

The plan is funded by monthly contributions from employee deposits and from employer contributions based on the covered payroll of employee members. Under the variable rate plan provisions, the contribution rate of the employer is actuarially determined annually. The required contribution was determined as part of the December 31, 2021 actuarial valuation using the entry age actuarial cost method.

-28-KING COUNTY, TEXAS

NOTES TO FINANCIAL STATEMENTS FOR THE FISCAL YEAR ENDED SEPTEMBER 30, 2022

The actuarial assumptions at December 31, 2021 included (a) a 7.50% investment rate of return (net of administrative expenses), and (b) a projected salary increase of 4.70%. Both (a) and (b) included an inflation component of 2.50%. The actuarial value of assets was determined using techniques that spread the effects of short-term volatility in the market value of investments over a five-year period. The employer contribution rate was 11.63% for 2021 and 13.88% for 2022. The deposit rate payable by employee members is the rate of seven percent as adopted by the governing body of the employer. The employee deposit rate and the employer contribution rate may be changed by the governing body of the employer within the options available in the Texas state statutes governing TCDRS.

	Contribution Rates		
	2022	2021	
Member Employer	7.00% 13.88%	7.00% 11.63%	
2021 Employer Contributions	\$	73,557	
2021 Member Contributions	\$	44,273	

Actuarial Assumptions:

The total pension liability in the December 31, 2021 actuarial valuation was determined using the following actuarial assumptions:

Valuation Date	December 31, 2021
Actuarial Cost Method	Entry Age Normal
Amortization Method	
Smoothing Period	5 years
Recognition Method	Non-asymptotic
Corridor	None
Remaining Amortization Period	18.8 years
Discount Rate	7.60%
Long-Term Expected Investment	
Rate of Return*	7.60%
Salary Increases*	4.70%
Payroll Growth Rate	2.25%

^{*}Includes Inflation of 2.50%

The actuarial methods and assumptions are primarily based on a study of the County's workforce and estimate of benefits it will pay its employees. The economic and demographic assumptions have been established based on the 2021 experience study for TCDRS, details of which can be found in the 2021 Investigation and Experience Report on the TCDRS website.

-29-KING COUNTY, TEXAS

NOTES TO FINANCIAL STATEMENTS FOR THE FISCAL YEAR ENDED SEPTEMBER 30, 2022

Discount Rate:

The discount rate used to measure the total pension liability was 7.60%. The previous year's discount rate was 7.60%. The projection of cash flows used to determine the discount rate assumed that contributions from plan members and those of the contributing employers and the non-employer contributing entity are made at the statutorily required rates. Based on those assumptions, the pension plan's fiduciary net position was projected to be available to make all future benefit payments of current plan members. Therefore, the long-term expected rate of return on pension plan investments was applied to all periods of projected benefit payments to determine the total pension liability. The long-term rate of return on pension plan investments is 7.60%. The long-term expected rate of return on pension plan investments was determined using a building-block method in which best-estimates ranges of expected future real rates of return (expected returns, net of pension plan investment expense and inflation) are developed for each major asset class. These ranges are combined to produce the long-term expected rate of return by weighting the expected future real rates of return by the target asset allocation percentage and by adding expected inflation.

Best estimates of geometric real rates of return for each major asset class included in the Systems target asset allocation as of December 31, 2021 are summarized below:

		Long-Term Expected
	Target	Portfolio Real
Asset Class	Allocation	Rate of Return*
US Equities	11.50%	3.80%
Global Equities	2.50%	4.10%
International Equities - Developed	5.00%	3.80%
International Equities - Emerging	6.00%	4.30%
Investment-Grade Bonds	3.00%	-0.85%
Strategic Credit	9.00%	1.77%
Direct Lending	16.00%	6.25%
Distressed Debt	4.00%	4.50%
REIT Equities	2.00%	3.10%
Master Limited Partnerships	2.00%	3.85%
Private Real Estate Partnerships	6.00%	5.10%
Private Equity	25.00%	6.80%
Hedge Funds	6.00%	1.55%
Cash Equivalents	2.00%	-1.05%
Total	100.00%	

^{* -} Geometric real rates of return in addition to assumed inflation of 2.60%, per Cliffwater's 2022 capital market assumptions.

^{** -} Target asset allocation adopted at the March 2022 TCDRS Board Meeting.

-30-KING COUNTY, TEXAS

NOTES TO FINANCIAL STATEMENTS FOR THE FISCAL YEAR ENDED SEPTEMBER 30, 2022

Discount Rate Sensitivity Analysis:

The following schedule shows the impact of the net pension liability (asset) if the discount rate used was one percent less than and one percent greater than the discount rate that was used (7.60%) in measuring the 2021 net pension liability (asset).

	1% Decrease in			1% Increase in
	Discount Rate (6.6%)	_	Discount Rate (7.6%)	Discount Rate (8.6%)
Total Pension Liability	\$ 6,136,793	\$	5,545,872	\$ 5,036,958
Fiduciary Net Position	(6,263,168)		(6,263,168)	(6,263,168)
Net Pension Liability / (Asset)	\$ (126,375)	\$	(717,296)	\$ (1,226,210)

<u>Pension Liabilities, Pension Expense, and Deferred Outflows of Resources and Deferred Inflows of Resources Related to Pensions:</u>

At December 31, 2021, the County reported an asset of \$717,296 for its proportionate share of the TCDRS net pension asset.

The net pension liability (asset) was measured as of December 31, 2021 and the total pension liability used to calculate the net pension liability (asset) was determined by an actuarial valuation as of that date. The employer's proportion of the net pension liability (asset) was based on the employer's contributions to the pension plan relative to the contributions of all employers to the plan for the period January 1, 2021 through December 31, 2021.

For the plan year ended December 31, 2021, there were no changes in assumptions or plan provisions.

At December 31, 2021, the County reported its proportionate share of the TCDRS deferred outflows of resources related to pensions from the following sources:

Deferred

	C	Outflows (Inflows) of Resources
Net Differences Between Expected and Actual Economic Experience	\$	53,711
Changes of Assumptions		91,347
Net Difference Between Projected and Actual Earnings		(732,833)
Contributions Paid to TCDRS Subsequent to the Measurement Date		64,714
Total	\$	(523,061)

-31-KING COUNTY, TEXAS

NOTES TO FINANCIAL STATEMENTS FOR THE FISCAL YEAR ENDED SEPTEMBER 30, 2022

The net amounts of the employer's balances of deferred outflows and inflows of resources related to pensions will be recognized in pension expense as follows:

	Amortization of Deferred Outflows/(Inflows) of Resources		
2022	\$ (18,669)		
2023	(179,723)		
2024	(174,279)		
2025	(150,390)		
2026	0		
Thereafter	0		

At December 31, 2021, the County reported deferred resource outflows and inflows of resources for the TCDRS pension plan as follows:

	Deferred Outflows (Inflows) of Resources	
Total Net Amounts as of December 31, 2020 Measurement Date Contributions Made Subsequent to the Measurement Date Contributions Made Prior to the Measurement Date Net Deferred Outflows/(Inflows) related to the year ending December 31, 2021 Amortization of Deferred Outflows/(Inflows)	\$	66,417 64,714 (55,255) (763,856) 164,919
Total Net Amounts as of December 31, 2021 Measurement Date	\$	(523,061)

Pension Expense:

Pension expense for the plan for the year ended December 31, 2021 was (\$92,904) and was calculated as follows:

	_	Pension Expense
Service Cost Interest on Total Pension Liability	\$	100,345 405,450
Effect of plan changes Administrative Expenses		3,388
Member Contributions Expected Investment Return Net of Investment Expenses		(44,273) (398,238)
Amortization of Deferred Inflows and Outflows of Resources Other	_	(164,919) 5,343
Total Amount as of December 31, 2021	\$_	(92,904)

-32-KING COUNTY, TEXAS

NOTES TO FINANCIAL STATEMENTS FOR THE FISCAL YEAR ENDED SEPTEMBER 30, 2022

Employees Covered by Benefit Terms:

At the December 31, 2021 valuation and measurement date, the plan reported the following regarding employees covered by the benefit terms:

Inactive Employees or Beneficiaries Currently Receiving Benefits	16
Inactive Employees Entitled to but not Yet Receiving Benefits	12
Active Employees	19
Total Plan Employees	47

F. INVENTORY

The County reports inventories of raw material (crushed rock) using the first-in, first-out method of valuation. As of September 30, 2022, the County had crushed rock inventory of \$170,716.

G. FINANCING LEASE OBLIGATION

The County entered into a financing lease agreement to purchase a 2020 Mack Truck. The lease was refinanced during 2022 for a five year period. The implied interest rate is 2.95%.

Lease payments for the next five years is as follows:

	_	Total Lease Payments
2023	\$	17,285
2024		17,285
2025		17,285
2026		17,285
2027	_	17,285
	\$	86,425
Less: Interest		(7,140)
Lease Liability at 9-30-2022	\$_	79,285
D 14/11: 0 1/	•	44047
Due Within One Year	\$	14,947
Due in More Than One Year	_	64,338
	\$_	79,285

-33-KING COUNTY, TEXAS

NOTES TO FINANCIAL STATEMENTS FOR THE FISCAL YEAR ENDED SEPTEMBER 30, 2022

H. ACCRUED COMPENSATED ABSENCES

Accrued compensated absences amounts are not accrued in governmental funds using the modified accrual basis of accounting, but are reflected in the government-wide Statement of Net Position. At September 30, 2022, accrued employee benefits recorded on the Statement of Net Position were for vacation pay and accumulated compensated time in the amount of \$6,191.

I. LITIGATION AND COMMITMENTS

There is no pending	litigation	against	the (County	at	September	30,	2022,	that	would	have	а	material
effect on the financial	statemer	nts.											



-34-KING COUNTY, TEXAS

Exhibit B-1

SCHEDULE OF CHANGES IN NET PENSION (ASSET) LIABILITY AND RELATED RATIOS FOR THE YEAR ENDED SEPTEMBER 30, 2022

TOTAL PENSION LIABILITY	_	12/31/2014	_	12/31/2015	_	12/31/2016	_	12/31/2017	-	12/31/2018	-	12/31/2019	_	12/31/2020	_	12/31/2021
Service Cost Interest Cost Effect of Plan Changes Effect of Economic/Demographic Losses	\$	91,869 298,765	\$	92,167 318,747 (9,569)	\$	107,823 327,798	\$	96,593 348,627	\$	104,790 363,160 144,377	\$	96,565 380,088	\$	102,345 394,695	\$	100,345 405,450
Effect of Economic/Demographic Losses Effect of Assumptions Changes or Inputs Benefit Payments/Refunds of Contributions	_	12,079 (137,954)	_	(139,594) 40,419 (205,959)	_	(42,084) (159,082)	_	(66,029) 22,960 (201,999)	_	(105,975) (261,005)	_	11,429 (318,402)	_	46,486 253,787 (308,452)	_	41,417 (53,319) (358,537)
Net Change in Total Pension Liability	\$	264,759	\$	96,211	\$	234,455	\$	200,152	\$	245,347	\$	169,680	\$	488,861	\$	135,356
Total Pension Liability, Beginning	_	3,711,053	_	3,975,812	_	4,072,023	_	4,306,478	_	4,506,630	_	4,751,977	_	4,921,657	_	5,410,518
Total Pension Liability, Ending	\$_	3,975,812	\$_	4,072,023	\$_	4,306,478	\$_	4,506,630	\$_	4,751,977	\$_	4,921,657	\$_	5,410,518	\$_	5,545,874
FIDUCIARY NET POSITION																
Employer Contributions Member Contributions Benefit Payments/Refunds of Contributions Investment Income, Net of Expenses Administrative Expenses Other	\$	78,553 48,791 (137,954) 260,254 (3,067) 6,362	\$	72,360 48,332 (205,959) (34,586) (2,910) (4,346)	\$	72,708 48,243 (159,082) 294,842 (3,201) (23,075)	\$	72,644 50,000 (201,999) 612,490 (3,148) (1,093)	\$	74,071 48,823 (261,005) (89,732) (3,613) (3,640)	\$	77,191 46,262 (318,402) 738,971 (3,835) (5,973)	\$	80,360 46,838 (308,452) 519,563 (3,924) (4,865)	\$	73,557 44,273 (358,537) 1,150,192 (3,388) (5,344)
Net Change in Fiduciary Net Position	\$	252,939	\$	(127,109)	\$	230,435	\$	528,894	\$	(235,096)	\$	534,214	\$	329,520	\$	900,753
Fiduciary Net Position, Beginning	_	3,848,620	_	4,101,559	_	3,974,450	_	4,204,885	_	4,733,779	_	4,498,683	_	5,032,897	_	5,362,417
Fiduciary Net Position, Ending	\$_	4,101,559	\$_	3,974,450	\$_	4,204,885	\$_	4,733,779	\$_	4,498,683	\$_	5,032,897	\$_	5,362,417	\$_	6,263,170
NET PENSION (ASSET) LIABILITY	\$_	(125,747)	\$_	97,573	\$_	101,593	\$_	(227,149)	\$_	253,294	\$_	(111,240)	\$_	48,101	\$_	(717,296)
Fiduciary Net Position as a % of Total Pension Liability	_	103.16%	_	97.60%	_	97.64%	_	105.04%	_	94.67%	_	102.26%	_	99.11%	_	112.93%
County's Covered-Employee Payroll	\$_	697,012	\$_	690,457	\$_	689,184	\$_	714,292	\$_	697,470	\$_	660,882	\$_	669,112	\$_	632,473
Net Pension Asset/Liability as a % of Covered Employee Payroll	_	-18.04%		14.13%	_	14.74%	_	-31.80%	_	36.32%	_	-16.83%	_	7.19%	_	-113.41%

Note: Only eight years of data is presented in accordance with GASBS #68, paragraph 138. "The information for all periods for the ten year schedules that are required to be presented as required supplementary information may not be available initially. In these cases, during the transition period, that information should be presented for as many years as are available. The schedules should not include information that is not measured in accordance with the requirements of this Statement."

-35-KING COUNTY, TEXAS

Exhibit B-2

SCHEDULE OF EMPLOYER CONTRIBUTIONS FOR THE YEAR ENDED SEPTEMBER 30, 2022

Year Ending September 30,	 Actuarially Determined Contribution	 Actual Employer Contribution	 Contribution Deficiency (Excess)	 Pensionable Covered Payroll (1)	Actual Contribution as a % of Employee Covered Payroll
2015	\$ 73,857	\$ 73,857	\$ -	\$ 691,304	10.68%
2016	73,033	73,033	-	693,060	10.54%
2017	72,416	72,416	-	705,805	10.26%
2018	73,672	73,672	-	701,170	10.51%
2019	76,504	76,504	-	670,644	11.41%
2020	79,257	79,257	-	664,389	11.93%
2021	75,355	75,355	-	642,466	11.73%
2022	83,016	83,016	-	623,607	13.31%

Note: Only eight years of data are presented in accordance with GASBS #68, paragraph 138. "The information for all periods for the ten year schedules that are required to be presented as required supplementary information may not be available initially. In these cases, during the transition period, that information should be presented for as many years as are available. The schedules should not include information that is not measured in accordance with the requirements of this Statement."

The accompanying notes are an integral part of this statement.

-36-KING COUNTY, TEXAS

Exhibit B-3

BUDGETARY COMPARISON - GENERAL FUND FOR THE YEAR ENDED SEPTEMBER 30, 2022

		Budgete	audite ed Am	ounts				Variance with Final Budget Positive or
	_	Original	_	Final	_	Actual	_	(Negative)
Revenue:								
Taxes:								
Property Taxes	\$	1,210,573	\$	1,210,573	\$	1,215,006	\$	4,433
License and Permits		18,000		18,000		30,075		12,075
Intergovernmental Revenue and Grants		190,939		190,939		426,352		235,413
Charges for Services		2,630		2,630		15,398		12,768
Fines and Fees		5,800		5,800		16,771		10,971
Investment Earnings		25,000		25,000		21,200		(3,800)
Rents and Royalties		1,200		1,200		1,200		0
Other Revenue		7,700		7,700		12,135	_	4,435
Total Revenues	\$	1,461,842	\$	1,461,842	\$	1,738,137	\$	276,295
Expenditures:								
Current:								
General Government	\$	706.039	\$	650,293	\$	670,089	\$	(19,796)
Judicial	•	108,530	*	89,034	*	88,927	*	107
Public Safety		471,299		244,089		467,190		(223,101)
Road and Bridge		904,942		959,593		914,513		45,080
Cultural and Recreation		56,380		59.669		59,669		0
Extension Service		91,028		90,458		90,357		101
Total Expenditures	\$	2,338,218	\$	2,093,136	\$	2,290,745	\$	(197,609)
Net Change in Fund Balances	\$	(876,376)	\$	(631,294)	\$	(552,608)	\$	78,686
Fund Balances - Beginning	_	3,898,750		3,898,750	_	3,898,750	_	
Fund Balances - Ending	\$_	3,022,374	\$	3,267,456	\$_	3,346,142	\$_	78,686

-37-KING COUNTY, TEXAS

NOTES TO REQUIRED SUPPLEMENTARY INFORMATION FOR THE YEAR ENDED SEPTEMBER 30, 2022

A. PENSION PLAN

CHANGES OF BENEFIT TERMS

There were no changes of benefit terms that affected measurement of the total pension liability during the measurement period.

CHANGES OF ASSUMPTIONS

There were new inflation, mortality, and other assumptions that affected measurement of the total pension liability during the measurement period.

B. BUDGETARY DATA

The County follows these procedures in establishing budgetary data reflected in these financial statements:

- 1. In the event the Commissioners' Court increases property taxes three percent or less, no public hearing is required. If the Court increases taxes more than three but less than eight percent, then a public hearing is required prior to final adoption. If the Court increases taxes more than eight percent, a public hearing is required and taxes are subject to a rollback petition and election. Beginning with the 1999 tax levy, any increase in property taxes will require a public hearing.
- 2. Public hearings are conducted at the King County Courthouse to obtain taxpayer comments.
- 3. Prior to October 1, the budget is legally enacted through adoption of an order by the Commissioners' Court.
- 4. Any amendments altering expenditures of any department must be approved by the Commissioners' Court. There must be an emergency condition existing in order for the Court to increase the total budget.
- 5. Budgets for the various funds are adopted on a basis consistent with generally accepted accounting principles (GAAP), with the exception of tax revenues being reported on the cash basis. Budget and actual amounts are recorded on the same basis.
- 6. Expenditures in excess of appropriations are required by state statutes to be reported down to the department classification.
- 7. The budgeted amounts presented in these statements are as originally adopted, or as amended by, the Commissioners' Court during the year ended September 30, 2022.

C. EXCESS EXPENDITURES OVER APPROPRIATIONS

The excess expenditures over appropriations were covered by available unassigned fund balance and other financing sources.



-38-KING COUNTY, TEXAS

Exhibit C-1

COMBINING BALANCE SHEET NON-MAJOR GOVERNMENTAL FUNDS SEPTEMBER 30, 2022

	Sheriff Education Fund		-	JP Technology Fund		Courthouse Security Fund	_	Records Management Fund	Total Non-Major Governmental Funds		
ASSETS:	\$	4.250	¢.	057	ው	200	Φ	22.075	c	20.270	
Cash and Cash Equivalents	Φ	4,358	\$ <u></u>	657	\$_	380	\$_	33,875	\$ <u></u>	39,270	
Total Assets	\$	4,358	\$	657	\$_	380	\$_	33,875	\$	39,270	
LIABILITIES AND FUND BALANCES:											
LIABILITIES:											
Total Liabilities	\$	0	\$	0	\$_	0	\$_	0	\$	0	
FUND BALANCES:											
Restricted For:											
Sheriff Education	\$	4,358	\$		\$		\$		\$	4,358	
JP Technology				657		200				657	
Courthouse Security Records Management						380		22 075		380	
Total Fund Balances	<u>\$</u>	4,358	\$	657	\$	380	\$	33,875 33,875	<u>\$</u>	33,875 39,270	
Total Lund Dalances	Ψ	7,330	Ψ	037	Ψ_	300	Ψ_	33,073	Ψ	33,270	
Total Liabilities and Fund Balances	\$	4,358	\$	657	\$_	380	\$_	33,875	\$_	39,270	

-39-KING COUNTY, TEXAS

Exhibit C-2

COMBINING STATEMENT OF REVENUES, EXPENDITURES, AND CHANGES IN FUND BALANCES - NON-MAJOR GOVERNMENTAL FUNDS FOR THE YEAR ENDED SEPTEMBER 30, 2022

	I	Sheriff Education Fund	T	JP echnology Fund	<u> </u>	Courthouse Security Fund	M	Records anagement Fund		Total Non-Major overnmental Funds
Revenue:										
Fines and Fees	\$		\$	415	\$	259	\$	5,180	\$	5,854
Intergovernmental Revenue and Grants		598								598
Total Revenues	\$	598	\$	415_	\$	259	\$	5,180	\$	6,452
Expenditures: Current:										
General Government	\$		\$		\$	354	\$	3,035	\$	3,389
Total Expenditures	\$	0	\$	0	\$	354	\$	3,035	\$	3,389
Net Change in Fund Balances	\$	598	\$	415	\$	(95)	\$	2,145	\$	3,063
Fund Balances - Beginning		3,760		242		475		31,730	_	36,207
Fund Balances - Ending	\$	4,358	\$	657	\$	380	\$	33,875	\$	39,270



Bolinger, Segars, Gilbert & Moss, L.L.P.

CERTIFIED PUBLIC ACCOUNTANTS

PHONE: (806) 747-3806 FAX: (806) 747-3815

8215 NASHVILLE AVENUE

LUBBOCK, TEXAS 79423-1954

REPORT ON INTERNAL CONTROL OVER FINANCIAL REPORTING AND ON COMPLIANCE AND OTHER MATTERS BASED ON AN AUDIT OF FINANCIAL STATEMENTS PERFORMED IN ACCORDANCE WITH GOVERNMENT AUDITING STANDARDS

Independent Auditor's Report

To the Honorable Judge and Members of the Commissioners' Court of King County, Texas

We have audited, in accordance with the auditing standards generally accepted in the United States of America and the standards applicable to financial audits contained in *Government Auditing Standards* issued by the Comptroller General of the United States, the financial statements of the governmental activities, each major fund, and the aggregate remaining fund information of King County, Texas (the County), as of and for the year ended September 30, 2022, and the related notes to the financial statements, which collectively comprise the County's basic financial statements, and have issued our report thereon dated March 7, 2023.

Internal Control Over Financial Reporting

In planning and performing our audit of the financial statements, we considered the County's internal control over financial reporting (internal control) as a basis for designing audit procedures that are appropriate in the circumstances for the purpose of expressing our opinions on the financial statements, but not for the purpose of expressing an opinion on the effectiveness of the County's internal control. Accordingly, we do not express an opinion on the effectiveness of the County's internal control.

A deficiency in internal control exists when the design or operation of a control does not allow management or employees, in the normal course of performing their assigned functions, to prevent, or detect and correct, misstatements on a timely basis. A material weakness is a deficiency, or a combination of deficiencies, in internal control such that there is a reasonable possibility that a material misstatement of the entity's financial statements will not be prevented, or detected and corrected on a timely basis. A significant deficiency is a deficiency, or a combination of deficiencies, in internal control that is less severe than a material weakness, yet important enough to merit attention by those charged with governance.

Our consideration of internal control was for the limited purpose described in the first paragraph of this section and was not designed to identify all deficiencies in internal control that might be material weaknesses or significant deficiencies, and therefore, material weaknesses or significant deficiencies may exist that were not identified. Given these limitations, during our audit we did not identify any deficiencies in internal control that we consider to be material weaknesses. However, material weaknesses may exist that have not been identified.

Compliance and Other Matters

As part of obtaining reasonable assurance about whether the County's financial statements are free from material misstatement, we performed tests of its compliance with certain provisions of laws, regulations, contracts, and grant agreements, noncompliance with which could have a direct and material effect on the financial statements. However, providing an opinion on compliance with those provisions was not an objective of our audit, and accordingly, we do not express such an opinion. The results of our tests disclosed no instances of noncompliance or other matters that are required to be reported under *Government Auditing Standards*.

Purpose of this Report

The purpose of this report is solely to describe the scope of our testing of internal control and compliance and the results of that testing, and not to provide an opinion on the effectiveness of the entity's internal control or on compliance. This report is an integral part of an audit performed in accordance with *Government Auditing Standards* in considering the entity's internal control and compliance. Accordingly, this communication is not suitable for any other purpose.

Bolinger, Segars, Bilbert & Mass LLP

Certified Public Accountants

Lubbock, Texas

March 7, 2023